


EG500-E11-RS4-F

Intel Single-Socket, 1U Edge Server



ASUS EG500-E11 was designed for Short-depth chassis and front access design for space-limited edge environment

Compact edge and 5G server, front I/O access, wide temperature, 3 FHHL cards, 4 SATA with short PSU, and 2 M.2

Redundant DC PSU and support for critical environment temperature. Design for NEBS and supports Time-sync NIC and FEC FPGA for teleco applications

FEATURE

- 8 x DDR5 4800 Mhz DIMM support
- 2 x M.2 socket support
- Powered by single-socket 4th Gen Intel Scalable processors.
- 3 x PCIe expansion in 1U rack sever. Support GPUs in short-depth
- chassis
 CPU maximum TDP of up to 205W or 225W EE SKUs with 8 DIMMs and support.
- Front access for easy maintenance
- 2 x Intel X710 10GbE Base-T ports+1 x Management port
- Design for NEBS

Target market

- 5G Core and Edge
- Multi-Access Edge Computing
- Open-RAN DU/CU
- Virtual Machines
- Network Function Virtualization
- Industrial usage
- Edge AI Inferencing
- 1. 2 x E1.S modules*
- 2. VGA port
- 3. Management LAN port
- 4. Dual 10G LAN port
- 5. RJ45 Console port

*Optional, cannot be purchased separately

Please select it when purchasing order and we will have assembling and standard testing before ship

Powered by 4th Gen Intel Xeon SP processors and supports Intel vRAN Boost technology*

The 4th Gen Intel[®] Xeon[®] Scalable Processors are designed to accelerate performance across the fastestgrowing workloads that businesses depend on today Built-in accelerators improve performance across AI, analytics, networking, storage, and HPC. ASUS EG500-E11 series supports single Intel Scalable processors to enable up to 8 DIMM slots, all flash and PCIe Gen 5.0

*Xeon SP with Intel vRAN Boost support based upon Intel official schedule

Short-depth chassis and front access design for space-limited, edge environments Supports Time-sync NIC and FEC FPGA for telecommunications applications

NVIDIA GPU Support

Up to 1 dual-slot GPU in 1U system and optimized acceleration for workloads across cloud, data center and for hybrid cloud environment

PCIe 5.0 Ready

PCI Express[®] (PCIe[®]) 5.0 delivers 32GT/s bandwidth, which is twice the speed of PCIe 4.0, and offers lower power consumption, better land scalability and backwards compatibility.

Enhanced Security

PFR FPGA as the platform Root-of-Trust solution for firmware resiliency Trusted Platform Module 2.0 (TPM 2.0) to secure hardware through integrated cryptographic keys and offer regular firmware update for vulnerabilities.

Comprehensive IT infrastructure management solution

ASUS EG500-E11 series features an embedded ASMB11-iKVM (BMC, AST2600) and is bundled with ASUS Control Center to provide comprehensive out-of-band and in-band management capability.



EG500-E11-RS4-F



SPECIFICATION

| Processor | | 1 x Socket E (LGA 4677) 4th Gen Intel® Xeon® Processor Scalable Family (Up to 205W or 225W EE SKUs) |
|---|-------------------------------|--|
| Memory | Total Slots | 8 (8-channel, 1 DIMM per channel) |
| , | Capacity | Up to 2TB |
| | Memory Type | DDR5 4800 RDIMM/LRDIMM/LRDIMM 3DS |
| | Memory Size | 256GB, 128GB, 64GB, 32GB, 16GB |
| | | *Refer to ASUS server AVL for the latest update |
| Expansion Slots | Total Slots | 3 |
| | Slot Type | 3 x PCIe G5 x16 link (FHHL) |
| Storage Bays | | 2x E1.S (optional) + 2x Int. SATA (optional) + 2x ext. SATA(Rear) for 650W/Short PSU 2x E1.S (optional) + 2x ext. SATA(Rear)for 1300W/Long PSU |
| | | 2 x M.2 (22110/2280, PCle) |
| Networking | LAN | 2 x X710 10G LAN Ports |
| | | 1 x Dedicated management port (BMC, AST2600) |
| Security | | Optional TPM-SPI module Optional PFR module(by request) |
| Front I/O Ports | | 1 x VGA port 2 x USB 3.2 Gen1 ports 2 x RJ-45 10G LAN port 1 x RJ-45 Mgmt. LAN port 1 x RJ-45 Console port |
| Rear I/O Ports | | 2 x USB 3.2 Gen1 ports 1 x VGA port |
| Switch/LED | | Front Switch/LED: 1 x Power Switch (w/ LED) 1 x Location Switch (w/ LED) 1 x Message LED 2 x LAN LED 1 x HDD LED 1 x reset button |
| | | Rear Switch/LED: 1 x Power Switch w/ LED 1 x Location Switch w/ LED 1 x Message LED 1 x reset button |
| OS Support | | *Please find the latest OS support from https://www.asus.com/event/Server/OS_support_list/OS.html |
| Management | Software | ASUS Control Center (in-band) |
| Solution | Out of Band Remote Management | ASMB11-iKVM (BMC, AST2600) |
| Dimension | | 399*mm x 438.5mm x 43.7mm(1U 5G SKU) *ear to rear wall |
| Net Weight Kg | | 15.5kg (approximate) (CPU, DRAM & HDD not included) |
| Gross Weight Kg | | 17kg (approximate) (CPU, DRAM & HDD not included, Packing include) |
| Power Supply (following different configuration by region) | | 1+1 Redundant AC/DC 650W 50.5MM SLIM Platinum Power Supply 1300W 50.5MM SLIM Platinum Power Supply *Titanium Power Supply is planning |
| Environment | | Operation temperature: 0°C ~ 55°C Non operation temperature: -40°C ~ 70°C Non operation humidity: 20% ~ 90% (Non condensing) Note: Operating Temperature based on configurations |



Top view

EG500-E11-RS4-F



Front I/O, External 2.5" Bays


- 3x FHHL cards (x16/x16x16)
- 2 2x M.2
 - 2x E1.S* + 2x Internal SATA* + 2x external SATA(Rear)
- Redundant AC/DC PSU (650W PSU)

EG500-E11-RS4-F



| Front I/O, External 2.5" Bays | | |
|-------------------------------|---|--|
| 1 | 3x FHHL cards (x16/x16/x16) | |
| 2 | 2x M.2 | |
| 3 | 2x E1.S module*+ 2x external SATA(Rear) | |
| 4 | Redundant AC/DC PSU (1300W PSU) | |
| | | |

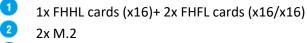
EG500-E11-RS2-F



Front I/O, FHFL Card

3

4



- 2x E1.S module*+ 2x Internal SATA*
- Redundant AC/DC PSU (650W PSU)

EG500-E11-RS2-F



Front I/O, FHFL Card

2

| 1x FHHL card (x16)+ 2x FHFL cards (x16/x16) |
|---|
| 2x M.2 |
| 2x E1.S module* |
| Redundant AC/DC PSU (1300W PSU) |

*Optional, cannot be purchased separately

Please select it when purchasing order and we will have assembling and standard testing before ship